
How-To
Reset a
Password in
ActiveDEMAND



ARE YOU ON THE SIGN-IN PAGE?

If you are not already on the Sign-In page, you need to access it from your login link. To get your login link, click the Login button on the ActiveDEMAND Home Page. It is in the top left corner.



Your link will look like this: https://<your-company>.activedemand.com
Copy and paste your login link into your browser.

Copy this

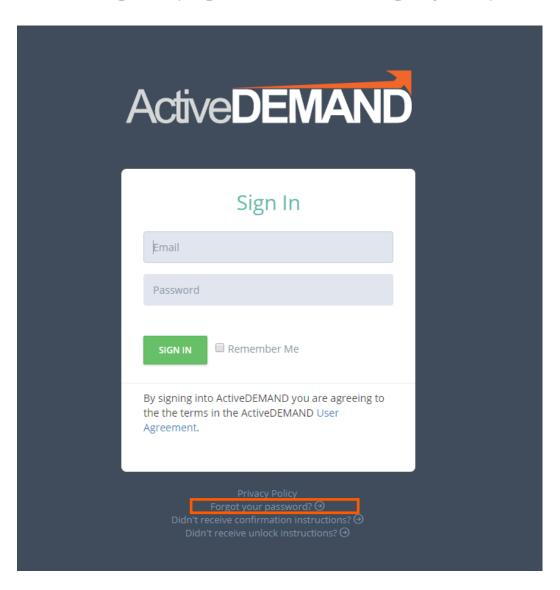
You'll need your ActiveDEMAND account URL to start building beautiful emails, converting visitors to customers, and transforming customers to brand champions. Your account URL is structured as follows:

URL

https://<your-company>.ActiveDEMAND.com

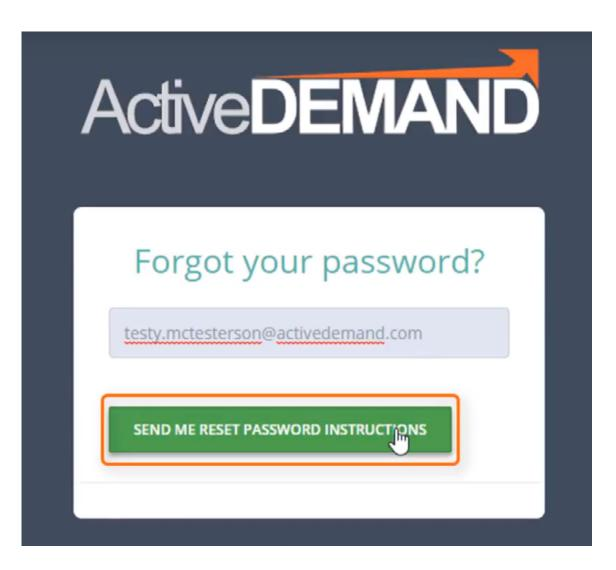
LOCATE 'FORGOT YOUR PASSWORD?' LINK

On the Sign-In page, locate the 'Forgot your password?' link.



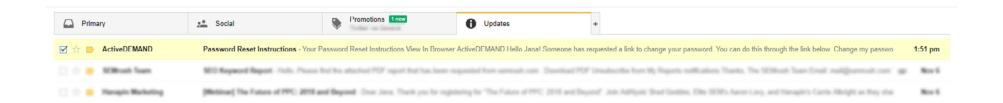
ENTER YOUR EMAIL ADDRESS

Tip: Make sure to use the email associated with the account. A confirmation **will not** send to the incorrect email.

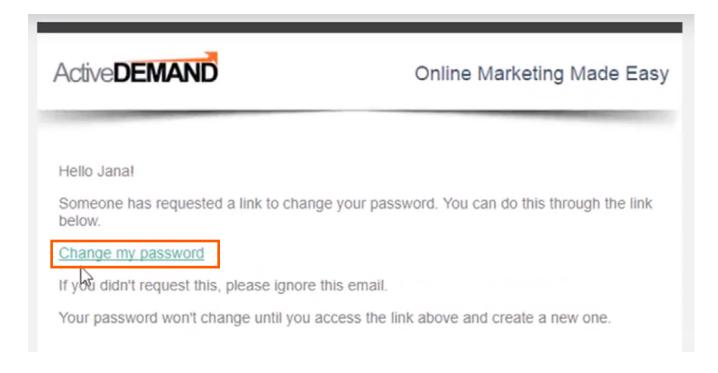


OPEN YOUR PASSWORD RESET INSTRUCTIONS EMAIL

Tip: Check Spam if you do not receive the email.



CLICK THE 'CHANGE MY PASSWORD' LINK IN THE EMAIL



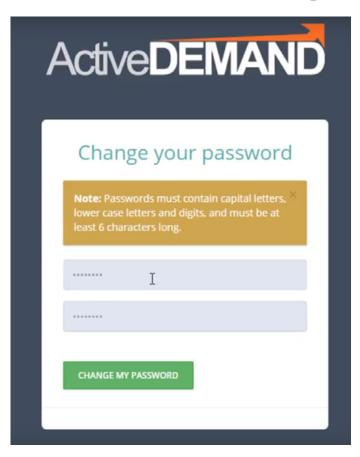
CREATE YOUR NEW PASSWORD

Tips:

Password must be at least 6 characters long.

Password must contain capital letters and lower case letters.

Password must contain a digit.



STILL HAVE QUESTIONS?

Contact us via Chat

Or send us your question to: support@activedemand.com







© 2017 JumpDEMAND Inc. All rights reserved.

The contents of this document are the property of JumpDEMAND Inc. No part of it may be reproduced or transmitted in any form or by any means, except as permitted by written license agreement with JumpDEMAND Inc.

JumpDEMAND Inc. has made every reasonable attempt to ensure the completeness and accuracy of this document, however, the information contained in this document is subject to change without notice, and does not represent a commitment on the part of JumpDEMAND Inc.